

Nightingale Emergency Bed Quick User Guide

Handset Functions

Hand Control

The hand control is equipped with four functions:

Backrest Section Adjustment (1)

Up: Press left hand button Down: Press right hand button

Leg Support Section Adjustment (2)


Up: Press left hand button Down: Press right hand button

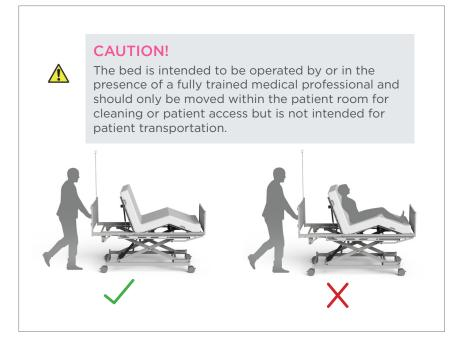
Backrest and Leg Support Simultaneous Adjustment (3)

Up: Press left hand button Down: Press right hand button

Height Adjustment (4)

Up: Press left hand button Down: Press right hand button










Ensure the handset is only operated when the patient is in the intended position as shown in the Figure 1.

Ensure the leg support section is flat before the patient enters or exits the bed as shown in Figure 2.



Operators should read full user manual instructions before use.

Scan here for user manual.

